Franklin Woods Community Hospital: Community Health Needs

Assessment

Ballad Health

June 30, 2021

Table of Contents


1	INTRODUCTION	3
2	EXECUTIVE SUMMARY	6
3	FRANKLIN WOODS COMMUNITY HOSPITAL	8
	 8.1 FACILITY DESCRIPTION 8.2 SCOPE OF SERVICES 8.3 PRIMARY SERVICE AREA 	8 9
4	COMMUNITY ASSESSMENT PROCESS SUMMARY	10
	4.1 MARKET OVERVIEW 4.2 METHODOLOGY FOR COLLECTING COMMUNITY INPUT 4.2.1 Model/Framework Selection 4.2.2 Secondary Data Compilation 4.2.3 Key Stakeholder Survey Design 4.2.4 Key Stakeholder Focus Group Design	11 11 13 13 15
5	IDENTIFICATION OF KEY PRIORITY AREAS	17
	 5.1 PRIORITY AREA MEASURES WITH COUNTY VS. BALLAD HEALTH GSA AVERAGE FOR NE TN COUNTIES STATE COMPARISONS (WHEN APPLICABLE): 5.1.1 Substance Abuse 5.1.2 Mental Health 5.1.3 Adverse Childhood Experiences (ACEs). 	20 21 22
6	ROOT CAUSES OF KEY PRIORITY AREAS	24
	 6.1 SUBSTANCE ABUSE: 6.2 MENTAL HEALTH: 6.3 ACES: 	25 25
7		
	7.1 CURRENT RESOURCES 7.1.1 Substance Abuse: 7.1.2 Mental Health: 7.1.3 ACEs: 7.2 NEEDED RESOURCES 7.2.1 Substance Abuse: 7.2.2 Mental Health: 7.2.3 ACEs	26 26 27 27 27 27
8 P	IDEAS AND SUGGESTIONS FOR FUTURE IMPROVEMENT EFFORTS TO ADDRESS KEY RIORITY AREAS	29
_	 8.1 MULTI-SECTOR IDEAS AND SUGGESTIONS FOR IMPROVEMENT EFFORTS	29 29 29 30 N 30
	8.2.1 Substance Abuse:	

	<i>8.2.</i>	3 ACEs:	31
9	COV	VID-19 PANDEMIC	. 32
10	С	CONCLUSION	. 33
11	А	PPENDIX	. 34
1	1.1	SG2 POPULATION PROFILE	
1	1.2	America's Health Rankings Graphic	
1	1.3	COUNTY HEALTH RANKINGS GRAPHIC	
1	1.4	SECONDARY DATA TABLES	
1	1.5	SURVEY QUESTION DATA	42
1	1.6	FOCUS GROUP FACILITATION GUIDE	49
1	1.7	DATA SOURCES AND REFERENCES	50

1 Introduction

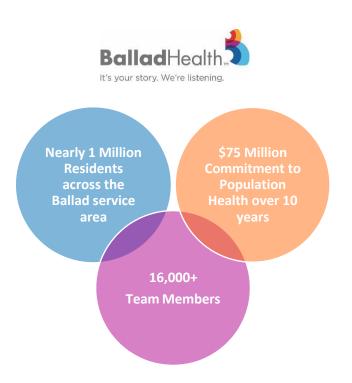
Franklin Woods Community Hospital, an acute care hospital in Johnson City, TN, is one of the hospitals within the Ballad Health system. Ballad Health is an integrated healthcare system serving 29 counties of Northeast Tennessee, Southwest Virginia, Northwest North Carolina, and Southeast Kentucky. Ballad was created upon the merger of two large regional health systems, Mountain States Health Alliance and Wellmont Health System, on February 1st, 2018. Through rigorous state oversight, these two competitors have been granted the ability to merge into an integrated healthcare delivery system with a simple and concise mission: to improve the health of the people we serve.

Ballad Health operates a family of 21 hospitals, including three tertiary care facilities, a dedicated children's hospital, community hospitals, three critical access hospitals, a behavioral health hospital, an addiction treatment facility, long-term care facilities, home care and hospice services, retail pharmacies, outpatient services and a comprehensive medical management corporation.



Ballad's hospitals include:

- Bristol Regional Medical Center
- Dickenson Community Hospital
- Franklin Woods Community Hospital
- Greeneville Community Hospital
- Hancock County Hospital
- Hawkins County Memorial Hospital
- Holston Valley Medical Center
- Indian Path Community Hospital
- Johnson City Medical Center
- Johnson County Community Hospital
- Johnston Memorial Hospital
- Lonesome Pine Hospital
- Mountain View Regional Hospital
- Niswonger Children's Hospital
- Norton Community Hospital
- Russell County Hospital
- Smyth County Community Hospital
- Sycamore Shoals Hospital
- Unicoi County Hospital
- Woodridge Hospital



Ballad Health Mission:

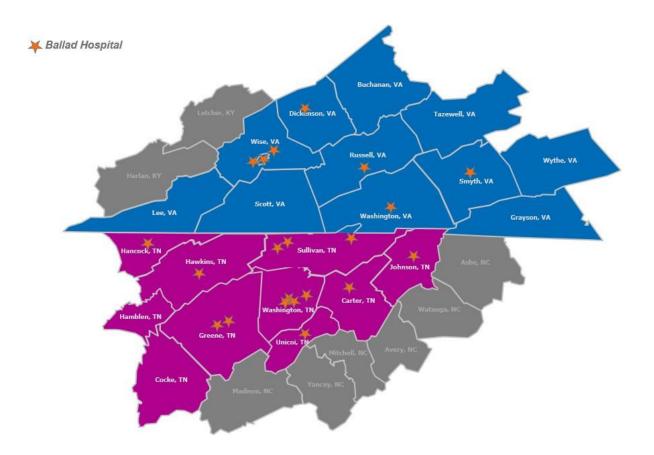
Ballad Health is committed to honoring those we serve by delivering the best possible care.

Ballad Health Vision:

To build a legacy of superior health by listening to and caring for those we serve.

The tagline of Ballad Health - "It's your story. We're listening." - is more than a marketing tool. Through the comprehensive state oversight and merger processes, Ballad Health system was created to meet and address local health needs. Realizing that people want to receive care from someone who really listens to them, the organization's name and tagline speak to the fact that good health is about more than healthcare – it's the story of people's lives. Located in the heart of Appalachia, Ballad Health pays homage to the traditions and stories that have shaped people's lives; yet, the organization also looks for new ways to partner with individuals and communities to make the region a healthier place to live and work.

With hospitals and services strategically placed throughout the region, Ballad Health is positioned to be the region's largest health care provider. The system's primary service area is comprised of 21 counties across Northeast Tennessee and Southwest Virginia, with a secondary service area encompassing an additional six counties in Western North Carolina and two counties in Southeastern Kentucky.



2 Executive Summary

Ballad Health is heavily invested in the health and well-being of its communities. In addition to its enhanced focus on population health management through the merger of the two legacy health systems, Ballad is also the largest employer in the region and the fourth largest employer in the State of Tennessee. Being such a prominent member of the regional economic community, Ballad has a strong desire to improve the health of the region, as well as its employees and their families. Realizing that health is tied to more than just genetics, Ballad is working towards a deeper understanding of the socioeconomic issues that face the population's ability to improve their overall health status. Social determinants of health related to topics such as access to care and the ability to understand complex health conditions often times go hand in hand with people's capacity to make optimal health decisions. Nevertheless, Ballad Health views the current health disparities of the Appalachian region as the opportunity to go beyond the walls of the hospital and work hand-inhand with communities to make sustainable change happens for generations to come.

As part of the state oversight process, Ballad Health and its hospitals and entities have committed to improving the health status of its service area counties by agreeing to focus on an index of access, quality and population health measures. The population health metrics create a platform for Ballad Health to further engage the efforts of its hospitals in partnership with the surrounding communities in order to drive change in a region that has a number of health disparities and access challenges. Leveraging the community health needs assessment (community health needs assessment) process has helped Ballad to further understand and educate on the health disparities that appear across the individual communities within its service area and has also helped the organization prioritize those issues that are most important in each hospital's community.

In order for Ballad to serve its region most effectively, it is essential to understand each community's individual needs. As such, Ballad Health conducted community health needs assessments guided by frameworks and best practices in order to successfully profile the health of the residents within its service areas. Activities associated with the development of this assessment have taken place from summer of 2020 through the spring of 2021. Primary data was obtained through key stakeholder surveys and focus groups with participants from the local communities, while secondary data was collated from national, state, regional, and county-specific data sources.

Throughout this community health needs assessment process, high priority was given to determining the health disparities and available resources within each community. Key stakeholders from each county participated in focus groups where discussion was centered around the prioritization of current health priorities and identification of potential solutions. The information gathered from a local perspective, paired with county, state, and national data, help to communicate the region's health situation in order to begin formulating solutions for improvement.

According to the 2020 America's Health Rankings, Tennessee ranked 45th and Virginia ranked 19th out of 50 states for overall health outcomes. Both states had high rates of obesity, heart disease, addiction, and mental health concerns. Though Virginia's overall ranking is significantly higher than that of Tennessee's ranking, the health outcomes in Southwest Virginia counties, where Ballad facilities are located, resembles those of Tennessee. After compiling the various sources of information and using population health index as a starting point for discussion, the top health priorities were identified for the communities that each of the hospitals serve. This effort has led to the determination of the top three priority areas for Washington County to include **substance abuse, mental health, and adverse childhood experiences (ACEs)**. There are certainly a number of other health challenges in this community, but these rise to the top based on the assessment.

3 Franklin Woods Community Hospital

3.1 Facility Description

Franklin Woods Community Hospital is an 80-bed not-for-profit hospital providing healthcare for Johnson City and the surrounding Northeast Tennessee area. Franklin Woods Community Hospital has achieved the Pathway to Excellence designation by the American Nurses Credentialing Center (ANCC), which identifies the hospital as one of the best places to work for nurses, and one that creates an enriching, supportive culture for our nurses to excel.

In 2010, the same year it opened, the facility received designation from the U.S. Green Building Council as a Silver level LEED-certified hospital – Tennessee's first– for implementing green design and building strategies to reduce energy, water and resources while increasing the health and well-being of those who use the facility. Franklin Woods Community Hospital was also the first hospital in Tennessee to earn Perinatal Care Certification from The Joint Commission. The certification program recognizes Joint Commission-accredited hospitals committed to achieving integrated, coordinated and patient-centered care for mothers and their newborns.



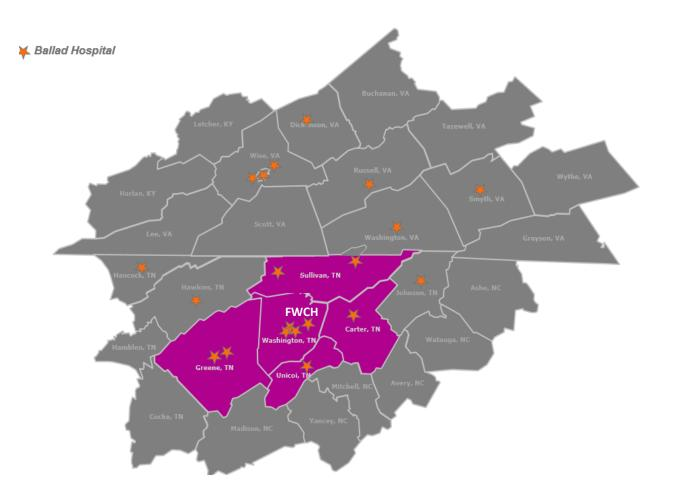
3.2 Scope of Services

Franklin Woods Community Hospital has a range of specialty and subspecialty services including the following:

- General Acute Medical Services
- Surgical Services (including da Vinci Robotic Surgery)
- Family Birth Center
- 24/7 Emergency Services
- Diagnostic Imaging

3.3 Primary Service Area

Franklin Woods Community Hospital's Primary Service Area covers Washington, E Sullivan, Unicoi, Carter, and Greene Counties, which are located in Northeast Tennessee.



4 Community Assessment Process Summary

4.1 Market Overview

Franklin Woods Community Hospital, located in Johnson City, TN, primarily serves Washington, Sullivan, Carter, Greene, and Unicoi Counties in rural Northeast Tennessee. In 2021, Washington County has a population of 141,385 people. The population projections for Washington County over the next five years show that the county will likely experience little population growth overall. However, the age 65+ population for Washington County is projected to experience the most population change over the next five years, as it moves from 19.61% of the total population in 2021 to 22.1% of the population in 2026. The aging population of the county presents opportunities for earlier identification and better management of health conditions that oftentimes affect elderly populations in rural areas.

Additionally, the median household income for Washington County is \$49,200, which ranks below the Tennessee state average of \$52,400. Other demographic factors influencing health status in the county also includes education levels. A large portion of Washington County residents do not have an education past high school (39.3%). The remaining portion of the population reports having some college/associates degree (31.2%) or a bachelor's degree of greater (29.5%).

According to the 2021 County Health Rankings, Washington County, where Franklin Woods Community Hospital is located, is ranked 21st in Tennessee for health outcomes and 7th for health factors out of 95 counties. Washington County also ranked 9th in health behaviors, 3rd in Clinical care, and 15th in social and economic factors. A graphical representation of the 2021 County Health Rankings for Washington County components can be found in the appendix.

4.2 Methodology for Collecting Community Input

4.2.1 Model/Framework Selection

In the earliest stages of the 2021 community health needs assessment process design for all Ballad Health facilities, numerous guiding frameworks, models, and toolkits were reviewed and analyzed for their potential to serve as the planning model for the assessment. Following in-depth discussions with Ballad Health leadership, it was decided the 2021 community health needs assessment process would be guided by the Mobilizing for Action Through Planning and Partnerships (MAPP) model, with an understanding that aspects of the model may have to be adapted due to the purpose of the assessment for Ballad Health and constraints related to the COVID-19 pandemic. In coordination with the MAPP model, concepts from both Community-Based Participatory Research (CBPR) and the Arkansas Center for Health Improvement (ACHI) Community Health Assessment Toolkit were also utilized for the assessments.

The MAPP model, developed by the National Association of County and City Health Officials (NACCHO) in coordination with the Centers for Disease Control and Prevention (CDC), functions as a six-phase, strategic planning process for communities with the primary aim of improving health. Broadly speaking, the MAPP model allows for the identification of pressing community issues, provides understanding of the current state of resources within a community, and provides the foundational pillars needed to develop action plans for health improvement. The completion of the process outlined in the MAPP model results in two deliverables: (1) Community Health Needs Assessment and (2) Community Health Improvement Plan. As mentioned, components of the MAPP model will be slightly adapted to meet the needs of Ballad Health's community health needs assessments. For a summary of how Ballad Health's 2021 community health needs assessment process will align with the MAPP model phases, please view Table 2 below.

As shown in Table 2, the first step in the planning process was the creation of a Regional Assessment Workgroup between Ballad Health, all local health departments in Ballad Health's geographic service area (GSA), Tennessee Department of Health County Health Councils, and local health coalitions. This regional workgroup was tasked with the creation of core indicators to be included and assessed, shared processes and practices for methodology, and the identification of synergies and paths to collaborate between Ballad Health and all other entities represented in the regional workgroup in terms of community health needs assessment efforts. The goal of this collaborative effort for the community health needs assessment process is to minimize community assessment fatigue and leverage efforts and resources utilized during the assessment process.

Ballad Health utilized a mixed-methods approach for primary and secondary data collection to gather regional information to inform the 2021 community health needs assessments. The secondary data collection entailed the compilation of secondary data pertaining to agreed upon metrics and indicators from an array of verified sources. The primary data collection component involved both a key stakeholder survey and key stakeholder focus groups. Findings from both research methods were used to prioritize the needs of the community served by each Ballad Health facility and determine priority focus areas for future improvement efforts.

Table 2	
MAPP Model Phase	Ballad Health 2021 Community Health Needs Assessment Process
 Organize for Success/Partnership Development Stakeholders within the community gather to form partnerships and foster collaboration for assessments guided by the MAPP model. 	 Development of Regional Assessment Workgroup between Ballad Health, all local health departments in Ballad Health's geographic service area (GSA), Tennessee Department of Health County Health Councils, and local health coalitions.
2. Visioning Individuals from Phase One determine the primary focus and vision for the MAPP process.	 Development of core indicators, shared processes, and practices. Identification of synergies and paths to collaborate. Creation of shared vision for the overall health and well-being of Northeast Tennessee and Southwest Virginia Communities.
3. MAPP Assessments Quantitative and qualitative data from both primary and secondary data sources are compiled for the purpose of understanding the current state of the overall health and well-being of the community.	 Development of secondary data packages for community data. Distribution of Key Stakeholder Survey. Facilitation of facility-based focus groups.
4. Identify Strategic Issues Data are analyzed to determine issues within the community that serve as impediments to reaching the vision detailed in Phase Two.	 Statistical and thematic analysis for survey results and focus group findings performed to identify issues within communities. Further prioritization of community issues with key stakeholders from each community.
5. Formulate Goals and Strategies Goals and strategies are identified by the community to address the strategic issues identified in Phase Five.	 Potential goals and strategies are identified by key stakeholders in each focus group. Facilitation of another round of focus groups for each facility to further parse out action plan components. Potential goals and strategies inform the development of Community Health Needs Assessment Implementation Plans to be brought to leadership at each facility. Finalization of Implementation Plans.
6. Action Cycle Based on the goals and strategies from Phase Five, action plans for the achievement of the vision outlined in Phase Two are implemented and evaluated.	 Community Health Needs Assessment Implementation Plans are implemented and evaluated for each facility.

4.2.2 Secondary Data Compilation

In accordance with the MAPP model, once desired metrics were identified and agreed upon by all members of the regional workgroup, comprehensive data packages were created for all counties in Ballad Health's GSA. In knowing that research estimates that at least 80% of a person's health is related to non-medical factors, the data packages were designed to incorporate both medical and non-medical factors with equal importance in terms of their role in the overall health and well-being of the community. The data packages include approximately 60 metrics for each county in Ballad Health's GSA concerning each of the following overarching topics: health outcomes (15 metrics), health behaviors (14 metrics), health determinants (12 metrics), physical environment (3 metrics), clinical care and health resources (11 metrics), maternal and infant health (3 metrics), and adverse childhood experiences (2 metrics).

The data packages were shared with key stakeholders in the community in an excel workbook format. Two separate excel workbooks were created, one for the Northeast Tennessee counties and one for the Southwest Virginia Counties. Within each workbook, an instruction tab detailing how to interpret and utilize the data was included, as well as separate, alphabetized tabs for each county in those associated areas. Within each tab, metrics were organized into tables based on the seven topics listed above. For each metric, the following components were presented in the associated table:

- Metric name
- Metric definition
- Metric value for the associated county
- Metric value for associated state
- Hyperlink to data source where metric was found

4.2.3 Key Stakeholder Survey Design

Following guidance from the MAPP model, the Key Stakeholder Survey was designed with the primary aim of identifying the most-pressing community issues. In aligning with principles of CBPR, the key stakeholder survey was designed to allow key stakeholders to frame community issues in their own words through the use of open-ended questions. In addition to the identification of community issues, the key stakeholder survey was also designed to discern why survey respondents believed the community issues they selected had the greatest effect on the overall health and wellbeing of their community. Questions related to ideas and suggestions for improvement efforts, gauging the success of efforts after the previous community health needs assessments, and community struggles related to the COVID-19 pandemic were also included in the survey.

Data from the key stakeholder survey was coded and analyzed via MAXQDA Analytics Pro 2020. Data was coded and analyzed by primary and secondary coders who are team members of the Division of Population Health within Ballad Health.

4.2.3.1 Key Stakeholder Survey Demographics

The survey was comprised of thirteen questions, with those being a combination of both closeended and open-ended questions. Both statistical analysis and thematic analysis were performed on survey results dependent on the question type (statistical analysis for close-ended questions and thematic analysis for open-ended questions) in order to obtain frequencies and percentages. The survey was distributed via Survey Monkey from the Division of Population Health at Ballad Health to key stakeholders in Northeast Tennessee and Southwest Virginia that were identified by leadership at Ballad Health. Stakeholders were selected due to their involvement in the health of the community and their direct relationship to the communities served. The survey was distributed to approximately 350 stakeholders, who each represent unique organizations in Northeast Tennessee and Southwest Virginia.

One hundred and sixty-nine (n=169) organizations completed the survey, for a response rate of 48%. In terms of the geographical breakdown of survey respondents, 36% of survey respondents listed at least one county in Southwest Virginia as part of their service area, and 64% of survey respondents listed at least one county in Northeast Tennessee as part of their service area. There was some overlap in terms of the geographical breakdown of survey respondents for individuals who work in both Northeast Tennessee and Southwest Virginia; those individuals are represented in both categories. Survey respondents represented an array of different sectors in the community, which included the following:

- Law Enforcement
- Religious Communities/Churches
- School Systems
- Governmental Organizations
- Health Departments
- Non-Profit Organizations
- Academic Institutions
- Businesses
- Health Care System.

All key stakeholder survey questions and associated findings are listed in the Appendix. Findings are filtered to reflect the responses of key stakeholders in the state in which the facility is located. Because Washington County is located in Northeast Tennessee, survey findings presented in the report and the Appendix are from the 64% of survey respondents who listed at least one county in Northeast Tennessee as part of their service area.

4.2.4 Key Stakeholder Focus Group Design

Independent focus groups were conducted for each Ballad Health facility in order to provide specific and unique information for each community being served. The MAPP model and questions from the key stakeholder survey were used to guide the development and construction of the focus groups. Because the key stakeholder survey primarily dealt with the identification of community issues, the focus groups were primarily designed to prioritize community issues identified through the key stakeholder survey and discuss actionable items around how to best address these community issues. Questions related to root causes of community issues, the current state of resources to address community issues, needed resources to initiate improvement efforts and be successful, and community struggles related to the COVID-19 pandemic were also included in the focus group facilitation guide.

The focus groups were organized into three main components as outlined below:

- **Data Presentation:** Focus group facilitators led the focus group participants through a thorough review of the secondary data compiled for each service area and the findings from the key stakeholder survey.
- **Prioritization**: Focus group facilitators led focus group participants through the prioritization of the community issues that were identified in the key stakeholder survey for their specific community.
- **Discussion:** Focus group facilitators helped engage focus group participants in rich discussion concerning the priority focus areas identified via a structured facilitation guide.

Multiple team members from the Division of Population Health within Ballad Health attended each focus group and were assigned one of the following roles:

- **Facilitator**: Present secondary data and key stakeholder survey findings, lead focus group through prioritization process, and facilitate discussion surrounding priority focus areas identified by the focus group.
- Notetaker: Take detailed notes on the discussion surrounding the priority areas.
- **Chat Box Moderator:** Monitor the chat box on the WebEx platform to ensure all communications were acknowledged and addressed.

Following the conclusion of the focus group, the facilitator, notetaker, and chat box monitor collectively reviewed the notes to ensure accuracy and address any areas of confusion. Once focus group notes were finalized and approved, focus group data was coded and analyzed by primary and secondary coders who are team members of the Division of Population Health within Ballad Health.

4.2.4.1 Key Stakeholder Focus Group Demographics

The key stakeholder focus groups were conducted virtually via WebEx and were one hour and thirty minutes in length. For Franklin Woods Community Hospital, there were thirty-five (n=35) focus group participants. Similar to the key stakeholder survey representation, focus group participants represented an array of different sectors in Washington County, which included: the school system, businesses, the health care system, and more. For stakeholders who were not able to attend the focus group in real-time, blank facilitation guide templates with questions concerning the three priority areas identified by the focus group participants were sent to them immediately after the conclusion of the focus group. This allowed key stakeholders who were not able to attend the focus group in real-time to still provide input and Ballad Health to ensure the involvement of diverse stakeholders.

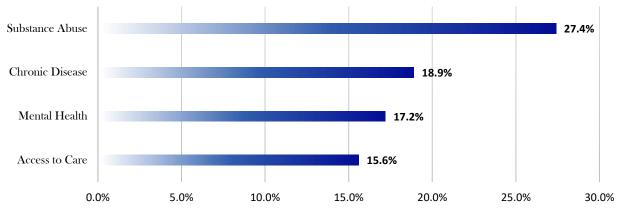
5 Identification of Key Priority Areas

Analysis of secondary data for Washington County, findings from the key stakeholder survey, and the perspectives of diverse key stakeholders led to the prioritization of community issues for Franklin Woods Community Hospital as depicted in the graphic below.



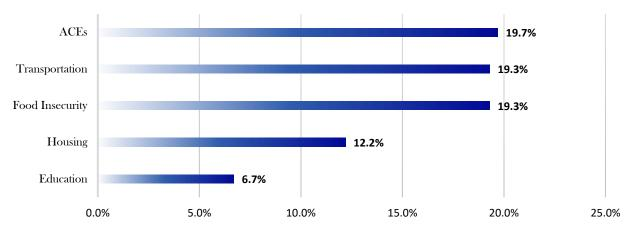
As discussed in the section concerning the design of the key stakeholder survey, three of the thirteen survey questions dealt with the identification of the most pressing community issues. The first of the three questions dealt with asking key stakeholders to frame in their own words what the top three health-related issues their community was facing. The second of the three questions was handled in the same manner as the first, except now the survey question asked key stakeholders to identify the top three social or environmental issues their community was facing. The last of the three questions sought to incorporate the voice of the community to the extent possible through asking stakeholders to identify the issues they believe residents in their community would like to see efforts prioritized around. Results of these three survey questions from respondents who work in Northeast Tennessee are shown in the graphs below. The percentages on the bar graphs represent the percentage of Northeast Tennessee respondents who mentioned a particular community issue or concern.

PLEASE LIST THE THREE MOST IMPORTANT HEALTH-RELATED ISSUES THAT AFFECT THE OVERALL HEALTH OF YOUR COMMUNITY.



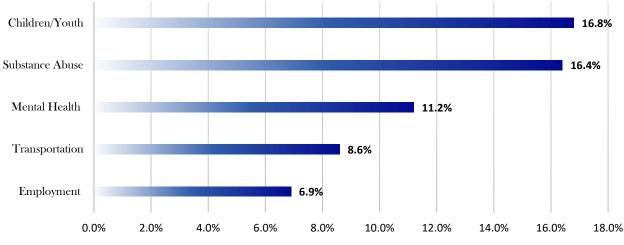
*Other health-related issues that were mentioned by respondents were physical inactivity, unintended pregnancy, COVID-19, and dental health.

PLEASE LIST THE THREE MOST IMPORTANT SOCIAL/ENVIRONMENTAL ISSUES THAT AFFECT THE OVERALL HEALTH OF YOUR COMMUNITY.



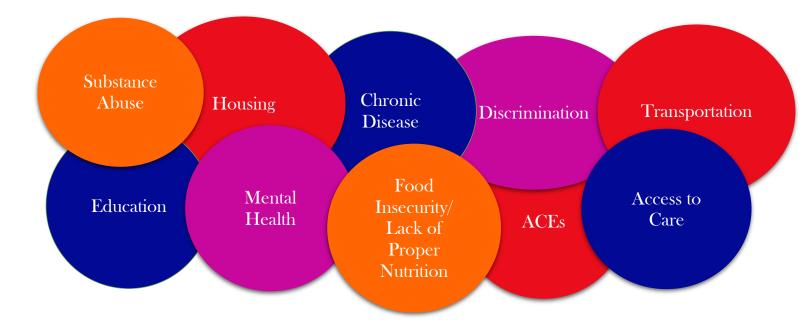
*Other social/environmental issues that were mentioned by respondents were poverty, discrimination, and safe water sources.

FROM THE PERSPECTIVE OF THOSE WHO LIVE IN YOUR COMMUNITY, WHAT ISSUES DO YOU BELIEVE THE RESIDENTS WOULD LIKE TO SEE EFFORTS PRIORITIZED AROUND?



*Other community that were mentioned by respondents were childcare, ACEs, and COVID-19.

From these three survey questions, the top ten community issues identified for Northeast Tennessee communities were found to be the following:



After being presented with the secondary data specific to Washington County, focus group participants were asked to vote for three of the ten community issues listed above that they felt should be priority focus areas for future improvement efforts in Washington County. The three issues that obtained the majority of the votes were the three priority areas selected and became the focus of the facilitated discussion. For Franklin Woods Community Hospital, the three priority areas for future improvement efforts in Washington County areas for future improvement efforts that were selected by key stakeholders in Washington County are **substance abuse, mental health, and adverse childhood experiences (ACEs)**. Table 3 below highlights some of the secondary data measures used for both gathering baseline data and measuring change for the three priority areas selected for Franklin Woods Community Hospital.

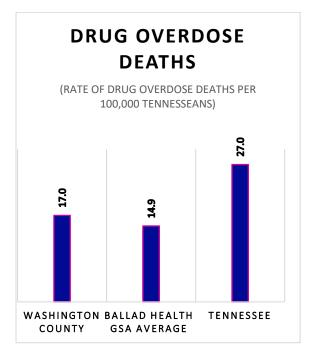
Table 3				
Priority Focus Area	Sub-Measure			
Substance Abuse	 Drug Overdose Deaths Nonfatal Drug Overdose Children with NAS Alcohol-Impaired Driving Deaths Excessive Drinking 			
Mental Health ACEs	 Frequent Mental Distress Suicide Rate Reported Child Abuse Cases Commitment to State Custody 			

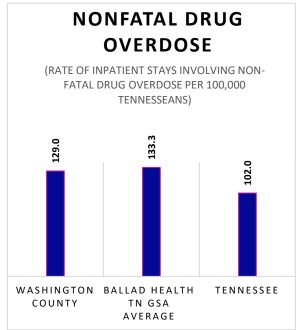
As evidenced by the county-level vs. state-level data represented for each of the priority measures selected by Washington County focus group participants, opportunity for improvement exists across all priority measures within the local community. Although not all metrics compare unfavorably to the overall state data, opportunity still exists, as the Tennessee data is not intended as a benchmark, but merely as a comparison. In addition to state-level comparisons, priority measures for Washington County are also compared to the average of the Northeast Tennessee counties in Ballad Health's GSA.

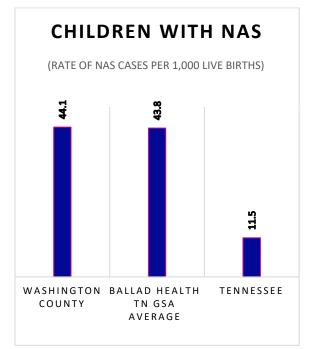
By identifying these priority areas, Franklin Woods Community Hospital, in conjunction with Ballad Health and other local community organizations, can begin to implement targeted programs and efforts to improve the overall health and well-being of citizens of Washington County.

5.1 Priority Area Measures with County vs. Ballad Health GSA Average for NE TN Counties vs. State Comparisons (when applicable):

5.1.1 Substance Abuse

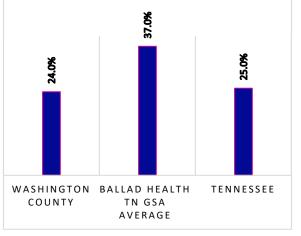


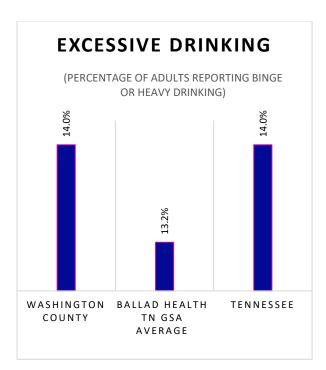




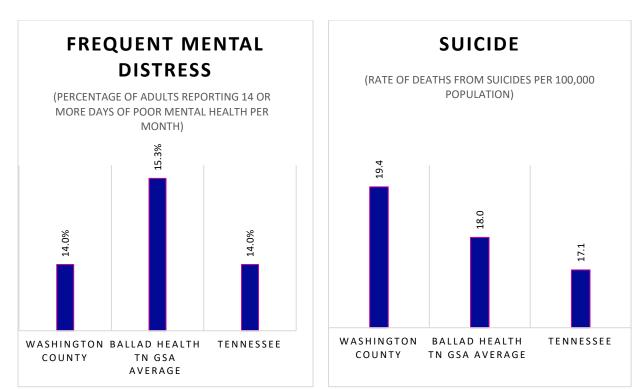


(PERCENTAGE OF DRIVING DEATHS WITH ALCOHOL INVOLVEMENT)

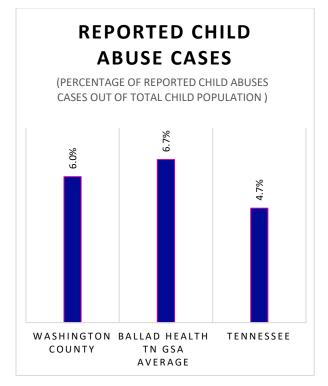


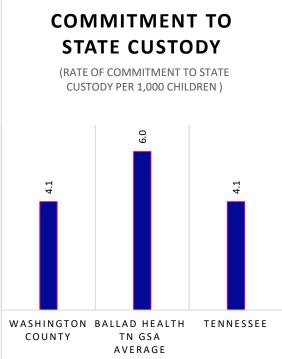


5.1.2 Mental Health



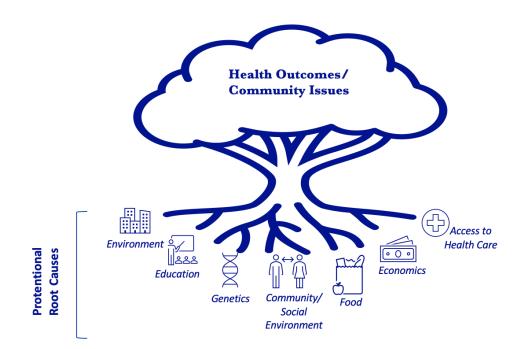
5.1.3 ACEs





6 Root Causes of Key Priority Areas

Because health is more than just a result of behaviors or individual pre-disposition to disease, Ballad Health realizes that it must also evaluate social determinants such as the environment and community in which people live, the access to care they have, and the policy issues that exist/are absent in order to be able to make effective strides in improvement. For this reason, **root causes** for each of three priority focus areas were discussed in the focus group to better understand the relationships between various community issues. Utilizing more upstream ways of thinking and better understanding the true root causes of community issues will allow Ballad Health to better understand how to design future efforts and determine which community partners are needed for a collective effort to truly bring about a measurable change.



To help understand the true root causes of three priority focus areas selected for Franklin Woods Community Hospital, participants in the focus group identified the causes they believe must be addressed and accounted for in future improvement efforts in order to truly make impactful progress and change. The identified root causes for the priority focus areas for Franklin Woods Community Hospital include:

6.1 Substance Abuse:

- Poverty
- Unemployment
- Lack of education
- Trauma
- Mental health issues

6.2 Mental Health:

- ACEs
- Isolation
- Chronic conditions
- Social determinants of health

6.3 ACEs:

- Poverty
- Lack of access to behavioral health specialists
- Trauma
- Lack of quality childcare
- Lack of supportive resources
- Lack of stable housing
- Familial stress

7 Community and Hospital Resources: Current and Needed

7.1 Current Resources

To help improve the identified health priorities for Washington County, focus group participants were also asked to help identify **current** programs/organizations/individuals/services from the local community that may be of assistance with the population health efforts in their county. Because multiple resources working together for the same cause can help to drive change faster, having the inventory of local resources with whom Ballad Health can partner with is key. There are many resources currently in existence in Washington County through both the hospital and local organizations. The current and available resources identified for each of the three priority focus areas in the focus groups are as follows:

7.1.1 Substance Abuse:

- Suboxone Clinics
- Frontier Health
- Overmountain Recovery
- Boys & Girls Club
- Families Free
- ETSU Behavioral Health and Wellness Clinic
- Neonatal Abstinence Syndrome/Neonatal Opioid Withdrawal Syndrome Working Group
- ETSU OB Neonatal Abstinence Syndrome Prevention Program
- College of Nursing Johnson City Downtown Day Center Clinic
- Addiction Science Center
- Red Legacy Recovery
- Recovery Courts
- Strong Well/180 Health Partners
- Uplift Appalachia
- ETSU Pediatrics Baby Steps Program
- ETSU Adolescent and Young Adult Clinic
- Day Reporting Center
- ETSU Addiction Medicine Fellowship

7.1.2 Mental Health:

- Frontier Health
- ETSU Behavioral Health and Wellness Clinic
- Strong Well/180 Health Partners
- Cherished Mom

7.1.3 ACEs:

- Strong Brain Institute
- Building Strong Brains
- Tennessee Commission on Children and Youth

- Brain Wise UT Extension
- Resilience Coordinator
- Trauma Informed Administrator
- WIC and other Department of Health services
- Association for Infant Mental Health in TN
- Tennessee Early Intervention Services
- Community Health Access and Navigation in Tennessee
- The River for Women
- Training of staff
- Boys & Girls Club Calming Room
- Behavioral Health and Wellness Center
- Cherished Mom
- Tennessee's Chapter of American Academy of Pediatrics; Child Abuse Pediatricians
- Primary Care-Based Social Determinants and Material Depression Screening and Intervention

7.2 Needed Resources

In addition to identifying current resources, focus group participants were also asked to identify **needed** resources that **do not** currently exist in their local community that could be of assistance with the population health efforts in their county. The identification of needed resources will help to bridge gaps and overcome barriers to care when addressing these priority focus areas. The needed resources identified for each of the three priority focus areas in the focus groups are as follows:

7.2.1 Substance Abuse:

- Equity advisory board
- Resources to involve family
- Resources to assist with affordability of treatment (payment assistance)
- Political-will resources
- Legislative support for syringe exchange and workforce recovery options
- Transportation resources

7.2.2 Mental Health:

- Resources to foster dedicated partnerships
- Funding resources
- More mental health specialists (MDs, OBGYNs, psychiatrists, NPs, etc.)
- Intensive outpatient programs
- Dedicated inpatient beds with access to trained mental health specialists
- Community education resources

7.2.3 ACEs

- Political will
- Respite care

- Equal access to resources/transportation
- Stable and safe housing
- Evaluation of interventions
- Interventions to address reasons women and children live in poverty; identification and followup with these families
- Outpatient specialty support dedication to prenatal mental health
- Job readiness programs

8 Ideas and Suggestions for Future Improvement Efforts to Address Key Priority Areas

8.1 Multi-Sector Ideas and Suggestions for Improvement Efforts

Foundational to any population health improvement effort is the identification of actionable priorities. Now that this has been accomplished, the hospital can begin to formulate targeted implementation plans to help address the disparities plaguing parts of its population. By identifying these priority areas, Franklin Woods Community Hospital in conjunction with Ballad Health and other local community organizations can begin to implement targeted programs and efforts to improve the overall health and well-being of citizens of Washington County. To best plan for and design improvement efforts that address the three priority focus areas, focus group participants offered ideas and suggestions for potential improvement efforts and solutions that can be incorporated into the Community Health Needs Assessment Implementation Plan for Franklin Woods Community Hospital. Focus group participants were not asked to formulate entire initiatives or improvement efforts, but were instead asked to offer ideas and suggestions for potential improvement effort. The ideas and suggestions for potential improvement efforts.

8.1.1 Substance Abuse:

- Prevention in teens
- Jobs that allow people to live above poverty
- Needle exchange
- Comprehensive services
- Recovery support in workplace
- Consistent access to resources
- Coordination of funding opportunities and services
- Mental health services for at-risk population
- Early literacy development programs
- Full-service schools
- Mobilize faith community
- Long-term care and follow-up
- Programs to address the root causes of ACEs/trauma, resiliency, and mental health conditions
- Infant mental health & Healthy brain development programs and education
- ACE prevention
- Address SUD in county jails
- Address underlying conditions of substance abuse
- Intensive treatment programs and family programming

8.1.2 Mental Health:

- Integration of mental health into birth/baby classes and prenatal care
- Wraparound support services for patients and families
- Mental health training for hospital staff, frontline staff, and outpatient practices

• Community outreach/education programs or initiatives for mental health that decrease stigma associated with mental health treatment

8.1.3 ACEs:

- Faith-based trauma-informed care training & non-faith-based trainings
- Mentor programs
- Trauma-Informed Care training for coaches
- Education for teachers and health professionals
- Universal Pre-K/Early Head Start/Head Start/Quality childcare
- Fostering safe, stable, nurturing relationships with children
- Evidence-based home visiting programs
- Support for grandparents raising grandchildren
- Consistent access to behavioral health specialists for youth serving agencies
- Strong Brain Institute trainings and town halls
- Support for moms and families starting their parenting journey
- Screening to identify family resources and needs to prevent ACEs
- Partnering

8.2 Ideas and Suggestions for Improvement Efforts Specific to Ballad Health and Franklin Woods Community Hospital

In addition to discussing ideas and suggestions for protentional improvement efforts, the focus group participants also discussed possibilities for how Franklin Woods Community Hospital and Ballad Health can continue or enhance programs/services to provide local resources to support the identified priorities and best be a community partner in future improvement efforts. Several of the ideas and suggestions for potential improvement efforts for each of the priority areas were repeated by focus group participants again here, signifying that the participants believe Ballad Health and Franklin Woods Community Hospital should either lead or be largely involved in the improvement effort. Suggestions as to how Ballad Health and Franklin Woods Community Hospital can improve the previously identified priority focus areas are listed below:

8.2.1 Substance Abuse:

- Peer to peer recovery programs in county jail
- Focus groups with people that have "been there"
- Hierarchical internal structure that is resilient and psychologically safe
- Mental health programs for homeless
- Remove stigma
- Kindness and empathy with medical staff for addicted patients and help find resources available
- Meet people where they are; integrated behavioral health/resource and care coordination support service in emergency department, inpatient and outpatient setting
- Avoid treating moms/parents as an abuser during NAS screening
- Warm handoff to community support from emergency department

Integrated/one-stop services

8.2.2 Mental Health:

- Increase number of mental health specialists
- Increase access to mental health treatment options
- Mental health training for hospital staff, frontline staff and outpatient practices

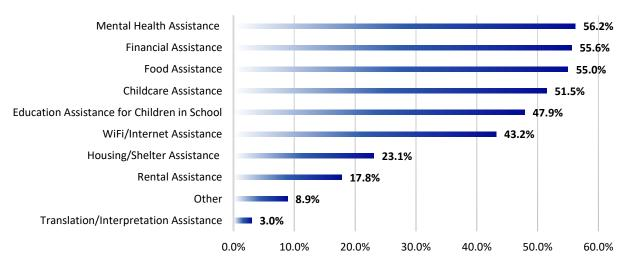
8.2.3 ACEs:

- Creation of directory of resources
- Assist with awareness and normalization of ACEs
- Outreach for prenatal and parenting classes (not just at hospitals)
- Expansion of availability and access to evidence-based trauma treatment
- Collaborate with other agencies for grant funding
- Make it safe and easy for families to ask for help and to receive help
- Utilize parent mentors
- Warm handoff to community support
- Utilize peer support specialists
- Connect families/shared learning

9 COVID-19 Pandemic

Ballad Health fully understands the toll the COVID-19 Pandemic had on our communities and health care system. In both the key stakeholder survey and key stakeholder focus groups, Ballad Health wanted to reflect and better understand how communities have struggled in light of the pandemic through understanding what types of services and assistance were needed most by communities. This information obtained by the communities are still allow Ballad Health to best plan for barriers to future improvement efforts, as communities are still suffering from the effects of the pandemic. From the key stakeholder survey, the types of assistance needed most by communities due to COVID-19 are shown below. The percentages on the bar graphs represent the percentage of Northeast Tennessee respondents who selected that particular type of assistance.

AS A RESULT OF COVID-19, WHICH OF THE FOLLOWING SERVICES OR TYPES OF ASSISTANCE HAVE BEEN NEEDED MOST BY THE THOSE WITHIN YOUR COMMUNITY? (PLEASE SELECT YOUR TOP 3)



In the key stakeholder focus groups, participants were asked to detail how they felt the COVID-19 pandemic would affect the community's ability to address any of the three priority areas. Focus group participants mentioned the following negative consequences that arose from the pandemic:

- Exacerbating poverty
- Stress, fatigue, anxiety
- Increasing homelessness
- Disrupting relationships, isolation
- Disparity of funding for various agencies and partners
- Lack of in-person support
- Digital divide

- Accountability has shifted to patients and they may not have ability to advocate for themselves
- Those who not "have" now have even less
- Funding funding priorities shifted to COVID-19
- Misinformation and "politics" leading to distrust and division
- Long-term impact of COVID yet to be determined
- Education (3rd grade reading level) is in crisis

In future efforts to address each of the priority areas, focus group participants believe special attention to the above list of negative consequences should be given as a result of the pandemic. Focus group participants also mentioned the fact that a paradigm shift occurred resulting from the pandemic in terms of the ways services are delivered, such as WIC being easier to access and people increasingly coming together to help one another. It was crucial to focus group participants that future efforts to address the three priority focus areas acknowledge the strains that have been placed on children and families.

10 Conclusion

As hospitals and health systems continue to work to make the communities they serve healthier, the identification of prioritized population health issues has become an area of strategic importance. Because Franklin Woods Community Hospital is located in a region with many health and social challenges, that prioritization becomes even more important so that focused actions can be developed and implemented with strategic purpose. The allocation of hospital resources to the prioritized issues, coupled with partnerships with other community organizations, will continue to build momentum toward the building of a healthier Washington County.

11 Appendix

11.1 Sg2 2021 Population Profile

The table below highlights key demographic statistics for Washington County, TN:

	Sg2 MA	ARKET SN	APSHOT	• S	ith care intelligence	
Market Snapshot Washington County, TN						
Ethnicity/Race	Market 2021 Population	Market 2021 % of Total	Market 2026 Population	Market 2026 % of Total	Market Population % Change	National 202 % of Total
Asian & Pacific Is. Non-Hispanic	2,314	1.64%	2,717	1.86%	17.42%	6.05%
Black Non-Hispanic	6,075	4.30%	6,667	4.57%	9.74%	12.40%
lispanic	5,511	3.90%	6,346	4.35%	15.15%	19.24%
White Non-Hispanic	124,157	87.81%	126,337	86.61%	1.76%	58.97%
All Others	3,328	2.35%	3,807	2.61%	14.39%	3.34%
Fotal	141,385	100.00 %	145,874	100.00 %	3.18 %	100.00 %
.anguage*	Market 2021 Population	Market 2021 % of Total	Market 2026 Population	Market 2026 % of Total	Market Population % Change	National 202 % of Total
chinese at Home	452	0.34%	465	0.34%	2.88%	1.25%
rench at Home	466	0.35%	478	0.34%	2.58%	0.75%
ermanic Lang at Home	647	0.48%	668	0.48%	3.25%	0.74%
only English at Home	125,770	93.56%	129,891	93.59%	3.28%	76.50%
panish at Home	5,488	4.08%	5,647	4.07%	2.90%	14.95%
All Others	1,608	1.20%	1,642	1.18%	2.11%	5.81%
otal	134,431	100.00 %	138,791	100.00 %	3.24 %	100.00 %
lousehold Income	Market 2021 Households	Market 2021 % of Total	Market 2026 Households	Market 2026 % of Total	Market Households % Change	National 202 % of Total
<\$15K	7,694	12.82%	7,071	11.37%	(8.10 %)	9.67%
15-25K	7,504	12.50%	6,874	11.05%	(8.40 %)	8.29%
25-50K	14,587	24.30%	14,593	23.46%	0.04%	20.27%
50-75K	9,979	16.63%	9,931	15.96%	(0.48 %)	16.57%
75-100K	7,502	12.50%	7,702	12.38%	2.67%	12.46%
100K-200K	9,631	16.05%	11,938	19.19%	23.95%	23.23%
\$200K	3,121	5.20%	4,100	6.59%	31.37%	9.51%
Fotal	60,018	100.00 %	62,209	100.00 %	3.65 %	100.00 %
Education Level**	Market 2021 Population	Market 2021 % of Total	Market 2026 Population	Market 2026 % of Total	Market Population % Change	National 202 % of Total
Less than High School	3,873	3.88%	4,125	3.90%	6.51%	5.05%
Some High School	7 401	7.42%	7 894	7 47%	6.66%	6.83%

Education Level**	Population	% of Total	Population	% of Total	Change	% of Total
Less than High School	3,873	3.88%	4,125	3.90%	6.51%	5.05%
Some High School	7,401	7.42%	7,894	7.47%	6.66%	6.83%
High School Degree	27,920	28.00%	29,653	28.06%	6.21%	26.95%
Some College/Assoc. Degree	31,061	31.15%	32,911	31.14%	5.96%	31.05%
Bachelor's Degree or Greater	29,459	29.54%	31,097	29.43%	5.56%	30.12%
Total	99,714	100.00 %	105,680	100.00 %	5.98 %	100.00 %

*Excludes population age<5, **Excludes population age<25

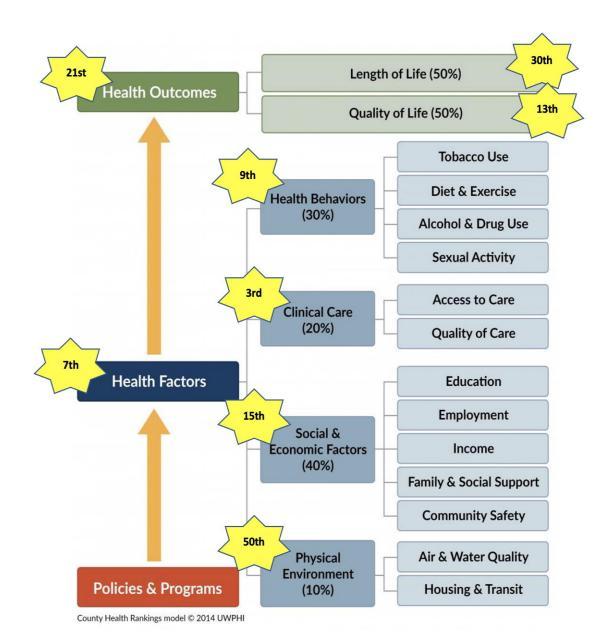
11.2 America's Health Rankings Graphic

The infographic below summarizes strength and challenges for the state of Tennessee in 2020:

High-speed Internet - Ages 65+	Poverty Racial Disparity - Ages 65+ 2.22 RATIO OF THE RACIAL OR ETHNIC GROUP WITH THE HIGHEST POVERTY RATE TO THE NON-HISPANIC WHITE RATE AMONG ADULTS AGES 65 AND OLDER			
73.7% SINCE 2020, HIGH-SPEED INTERNET - AGES 65+ * INCREASED 3% FROM 71.6% TO 73.7%				
Geriatric Providers	Preventable Hospitalizations - Ages 65-74			
222.9 NUMBER OF FAMILY MEDICINE AND INTERNAL MEDICINE GERIATRICIANS AND NURSE PRACTITIONERS PER 100,000 ADULTS AGES 65 AND OLDER	SINCE 2020, PREVENTABLE HOSPITALIZATIONS - AGES 65-74* DECREASED 8% FROM 3,020 TO 2,770 * Discharges per 100,000 Medicare beneficiaries ages 65-74			
Severe Housing Problems - Ages 62+	Early Death - Ages 65-74			
26.0% PERCENTAGE OF ONE- TO TWO-PERSON HOUSEHOLDS WITH AN ADULT AGES 62 AND OLDER WITH AT LEAST ONE OF THE FOLLOWING PROBLEMS: LACK OF COMPLETE KITCHEN FACILITIES, LACK OF PLUMBING FACILITIES, OVERCROWDING OR COST-BURDENED OCCUPANTS (5- YEAR ESTIMATE)	2,241 SINCE 2020, EARLY DEATH - AGES 65-74* DECREASED FROM 2,251 TO 2,241 * Deaths per 100,000 adults ages 65-74			

11.3 County Health Rankings Graphic

The infographic below shows the 2021 rankings for Washington County for each of the County Health Ranking model components out of the 95 Tennessee counties.



11.4 Secondary Data Tables

The seven data tables below showcase the secondary data metrics compiled for Washington County, TN. Metric definitions, the associated metric value for Tennessee, and data source reference are also included in the tables.

	Health Outcomes						
Metric	Metric Definition	Washington County	Ballad Health GSA Average	Ballad Health TN GSA Average	Tennessee	Reference	
Infant Mortality	Number of infant deaths (under one year of age) per 1,000 live births	12.8	6.9	7.2	6.9	Tennessee Commission on Children & Youth	
Low Birthweight	Percentage of live born infants with birth weight less than 5 pounds, 8 ounces	8.7%	9.3%	8.3%	9.3%	Kids Count	
Children with NAS	Rate of NAS cases per 1,000 live births	44.1	64.4	43.8	11.5	Tennessee Commission on Children & Youth	
Poor or Fair Health	Percentage of adults reporting fair or poor health (age-adjusted)	20.0%	18.7%	22.4%	20.0%	County Health Rankings	
Cardiovascular Deaths	Rate of deaths from diseases of the heart per 100,000 population	249.6	527.8	347.7	242.5	Tennessee Department of Health	
Cancer Deaths	Number of cancer deaths (all sites) per 100,000 population	177.3	192.7	189.6	177.4	CDC	
Diabetes Mellitus Deaths	Rate of deaths from diabetes per 100,000 population	20.2	32.4	33.6	29.9	Tennessee Department of Health	
Cerebrovascular Deaths	Rate of deaths from cerebrovascular disease per 100,000 population	41.2	73.2	55.5	51.7	Tennessee Department of Health	
Suicide Rate	Rate of deaths from suicides per 100,000 population	19.4	22.5	18.0	17.1	Tennessee Department of Health	
Lung Cancer Deaths	Number of lung and bronchus cancer deaths per 100,000 population	52.1	57.8	58.7	51.3	CDC	
Female Breast Cancer Deaths	Number of female breast cancer deaths per 100,000 women	20.1	21.7	20.7	22.0	CDC	
Prevalence of Diabetes	Percentage of adults aged 20 and above with diagnosed diabetes	12.0%	15.2%	17.1%	13.0%	County Health Rankings	
Mammography Screening	Percentage of female Medicare enrollees ages 65-74 that received an annual mammography screening	45.0%	40.1%	41.5%	41.0%	County Health Rankings	
Frequent Mental Distress	Percentage of adults reporting 14 or more days of poor mental health per month	14.0%	13.8%	15.3%	14.0%	County Health Rankings	
Premature Deaths	Number of deaths among residents under age 75 per 100,000 population (age-adjusted)	450.0	526.4	535.0	450.0	County Health Rankings	

Health Behaviors						
Metric	Metric Definition	Washington County	Ballad Health GSA Average	Ballad Health TN GSA Average	Tennessee	Reference
Alcohol-Impaired Driving Deaths	Percentage of driving deaths with alcohol involvement	24.0%	22.0%	37.0%	25.0%	County Health Rankings
Excessive Drinking	Percentage of adults reporting binge or heavy drinking	14.0%	16.4%	13.2%	14.0%	County Health Rankings
Adult Smoking	Percentage of adults who are current smokers	20.0%	19.0%	22.8%	23.0%	County Health Rankings
Adult Obesity	Percentage of the adult population (age 20 and older) that reports a body mass index (BMI) greater than or equal to 30 kg/m2	31.0%	33.6%	33.8%	33.0%	County Health Rankings
TN Public School Students Measured as Overweight or Obese	Percentage of public school students who were measured as overweight or obese	36.8%		45.3%	39.3%	Tennessee Commission on Children & Youth
Physical Inactivity	Percentage of adults age 20 and over reporting no leisure-time physical activity	26.0%	60.3%	30.1%	27.0%	County Health Rankings
Access to Exercise Opportunities	Percentage of population with adequate access to locations for physical activity	70.0%	33.3%	63.8%	70.0%	County Health Rankings
Teen Births	Number of live births per 1,000 females aged 15-17 years old	8.2	8.9	11.2	9.6	Kids Count
Drug Overdose Deaths	Rate of drug overdose deaths per 100,000 Tennesseans	17.0	14.9		27.0	Tennessee Department of Health
Nonfatal Drug Overdose	Rate of inpatient stays involving non- fatal drug overdose per 100,000 Tennesseans	129.0	162.9	133.3	102.0	Tennessee Department of Health
Opioid Prescription	Rate of opioid prescriptions per 1,000 Tennesseans (at least one opioid for pain prescription)	873.0	17.6	1091.8	793.0	Tennessee Department of Health
Violent Crime	Number of reported violent crime offenses per 100,000 population	332.0	14.5	376.3	621.0	County Health Rankings
Firearm Fatalities	Number of deaths due to firearms per 100,000 population	12.0		15.8	17.0	County Health Rankings
Motor Vehicle Crash Deaths	Number of motor vehicle crash deaths per 100,000 population	10.0		18.2	15.0	County Health Rankings

Health Determinants						
Metric	Metric Definition	Washington County	Ballad Health GSA Average	Ballad Health TN GSA Average	Tennessee	Reference
Uninsured Adults	Percentage of adults under age 65 without health insurance	14.0%	13.6%	14.6%	1 4.0 %	County Health Rankings
Uninsured Children	Percent of uninsured children under the age of 19	4.3%	5.3%	4.7%	5.1%	Kids Count
Median Household Income	The income where half of households in a county earn more and half of households earn less	\$49,200	\$40,863	\$41,140	\$52,400	County Health Rankings
Children Eligible for Free or Reduced Lunch	Percentage of students who are eligible for the free or reduced-price meals program during a school year	48.4%	56.8%	7 1. 6 %	62 .1%	Kids Count
Children in Single- Parent Household	Percentage of children that live in a household headed by single parent	32.0%	34.8%	34.5%	35.0%	County Health Rankings
Children In Poverty	Percent of children under age 18 living with an income below the official poverty threshold	1 9.4 %	25.3%	28.0%	1 9.4 %	Kids Count
High School Graduation	Percentage of students graduating within four years of entering high school, and graduation in more than four years for students with an Individual Education Plan	94.4%	55.1%	89.7%	89.6%	Kids Count
College Going Rate	Percentage of high school students who were part of the high school freshman cohort and graduated during the winter, spring, or summer preceding the summer or fall they enrolled in higher education	66.1%	94.4%	59.4%	61.8%	Kids Count
College Enrollment/Completi on	Exact data definition not provided by source	64.5%	4.0%	64.0%	62.5%	Tennessee Commission on Children & Youth
Unemployment	Percentage of population ages 16 and older unemployed but seeking work	3.5%	11. 9 %	4.2%	3.5%	County Health Rankings
Food Insecurity	Percentage of population who lack adequate access to food	13.0%	80.4%	13. 9 %	1 4.0 %	County Health Rankings
TNReady English Language Arts for 3rd to 8th graders	Percentage of students from 3rd to 8th grade who achieved on-track or mastered score in English Language Arts (ELA) during a school year	45.8%	5.0%	31.9%	33.7%	Kids Count

	Clinical Care and Health Resources						
Metric	Metric Definition	Washington County	Ballad Health GSA Average	Ballad Health TN GSA Average	Tennessee	Reference	
Hospital Staffed Beds	Total number of hospital staffed beds available (in the Ballad Health system for county data)	471			19,756	Tennessee Department of Health	
Licensed Beds	Total number of licensed beds available (in the Ballad Health system for county data)	665			24,649	Tennessee Department of Health	
Medical Doctors	Rate of medical doctors per 100,000 residents	339.8		103	229.1	Tennessee Commission on Children & Youth	
Mental Health Providers	Ratio of population to mental health providers	320:1			660:1	County Health Rankings	
Dentists	Rate of dentists per 100,000 residents	45.9		26	50.1	Tennessee Commission on Children & Youth	
Preventable Hospital Stays	Rate of hospital stays for ambulatory- care sensitive conditions per 100,000 Medicare enrollees	5,125	5,829	5,064	5,320	County Health Rankings	
Flu Vaccinations	Percentage of fee-for-service (FFS) Medicare enrollees that had an annual flu vaccination	49.0%	43.8%	41%	49.0%	County Health Rankings	
Medicaid Enrollees	Percent of population enrolled in TennCare	18.6%	34.8%	24%	20.7%	Kids Count	
Food Stamp Eligible Participants	Percent of population who receive food stamps under SNAP	11.5%		18%	13.4%	Kids Count	
Children on SNAP	Percent of children on SNAP out of total child population	25.2%		35%	28.2%	Tennessee Commission on Children & Youth	
Infants and Children on WIC	Percent of infants on WIC out of total infant population	29.5%		48%	30.6%	Tennessee Commission on Children & Youth	

Physical Environment						
Metric	Metric Definition	Washington County	Ballad Health GSA Average	Ballad Health TN GSA Average	Tennessee	Reference
Severe Housing Problems	Percentage of households with at least 1 of 4 housing problems: overcrowding, high housing costs, lack of kitchen facilities, or lack of plumbing facilities	13.0%	11.6%	13.1%	15.0%	County Health Rankings
Median Home Sale Price	The home sale price where half of homes in a county sell for more and half of homes sell for less	\$178,000	\$132,548	\$128,50 1	\$146,000	Tennessee Commission on Children & Youth
Air Pollution - particulate matter	Average daily density of fine particulate matter in micrograms per cubic meter (PM2.5)	9.9	9.4	9.7	10.0	County Health Rankings

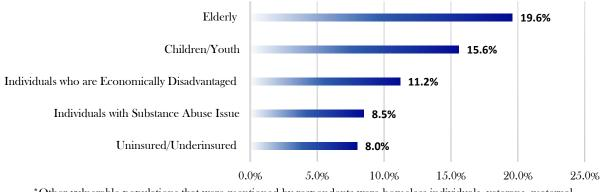
Maternal Infant Health						
Metric	Metric Definition	Washington County	Ballad Health GSA Average	Ballad Health TN GSA Average	Tennessee	Reference
Birth Rate	Number of births per 1,000 women ages 15-44	9.7	58.8	10.2	11.9	Tennessee Commission on Children & Youth
Adequate Prenatal Care	Percent of live births in a given calendar year where mother received adequate prenatal care	55.7%	41.0%	56.1%	58.8%	Tennessee Commission on Children & Youth
Mothers Who Smoke During Pregnancy	Percent of total births for which the mother indicated she smoked while pregnant	15.8%		25.2%	12.1%	Tennessee Commission on Children & Youth

	Adverse Childhood Experiences						
Metric	Metric Definition	Washington County	Ballad Health GSA Average	Ballad Health TN GSA Average	Tennessee	Reference	
Reported Child Abuse Cases	Percentage of reported child abuses cases out of total child population	6.0%		6.7%	4.7%	Tennessee Commission on Children & Youth	
Commitment to State Custody	Rate of commitment to state custody per 1,000 children	4.1	4.4	6.0	4.1	Tennessee Commission on Children & Youth	

11.5 Survey Question Data

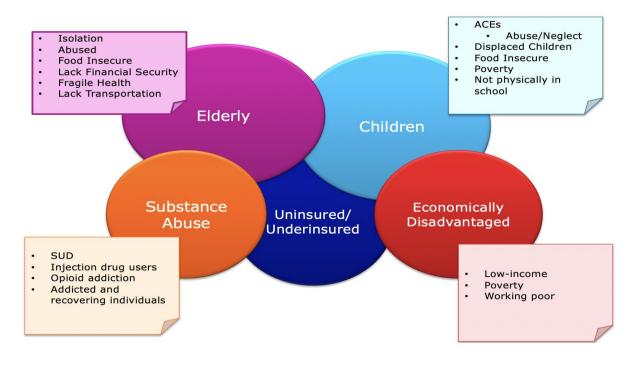
The first two questions (Q1 and Q2) on the key stakeholder survey were used to identify the service area of the respondent and determine what organization they were representing. Findings from Northeast Tennessee respondents for questions three through thirteen (Q1 – Q13) are given below:

Q3) WHEN THINKING OF THE HEALTH OF YOUR COMMUNITY, WHAT VULNERABLE POPULATIONS DO YOU THINK DESERVE OUR PARTICULAR ATTENTION?

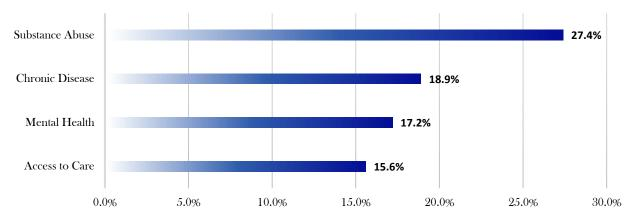


*Other vulnerable populations that were mentioned by respondents were homeless individuals, veterans, maternal women, and marginalized populations.

Below are some of the specifics given by survey respondents for each of the vulnerable populations listed above:

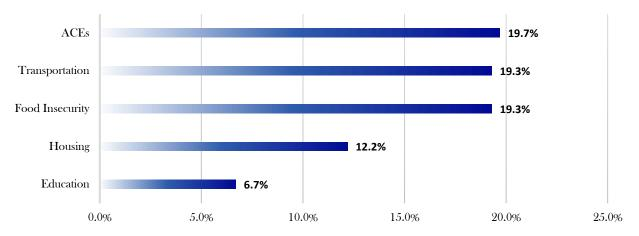


Q4) PLEASE LIST THE THREE MOST IMPORTANT HEALTH-RELATED ISSUES THAT AFFECT THE OVERALL HEALTH OF YOUR COMMUNITY.



*Other health-related issues that were mentioned by respondents were physical inactivity, unintended pregnancy, COVID-19, and dental health.

Q6) PLEASE LIST THE THREE MOST IMPORTANT SOCIAL/ENVIRONMENTAL ISSUES THAT AFFECT THE OVERALL HEALTH OF YOUR COMMUNITY.



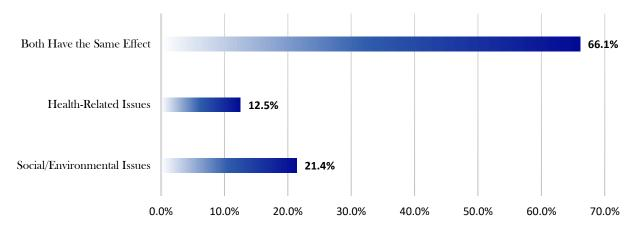
*Other social/environmental issues that were mentioned by respondents were poverty, discrimination, and safe water sources.

Q5 and Q7) PLEASE ELABORATE ON WHY YOU SELECTED THOSE THREE HEALTH-RELATED AND SOCIAL/ENVIRONMENTAL ISSUES TO BE THE MOST IMPORTANT.

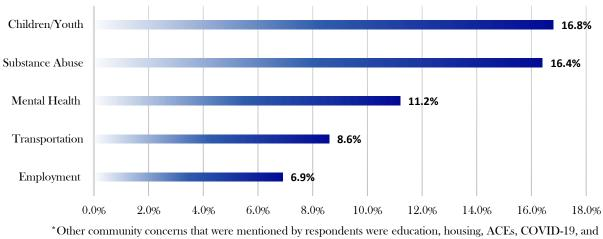
Three overarching themes were identified:

My personal experience Secondary data working with the for my community lead community shows me to select the issues I those issues to selected are be the most important important I believe the issues I selected are root causes for several other issues my community is facing

Q8) BASED ON YOUR ANSWERS TO BOTH QUESTION 4 AND QUESTION 6, WHICH DO YOU FEEL HAS A GREATER EFFECT ON THE OVERALL HEALTH OF YOUR COMMUNITY?



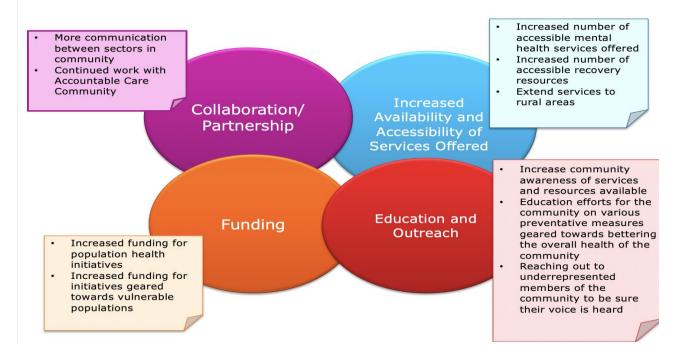
Q9) FROM THE PERSPECTIVE OF THOSE WHO LIVE IN YOUR COMMUNITY, WHAT ISSUES DO YOU BELIEVE THE RESIDENTS WOULD LIKE TO SEE EFFORTS PRIORITIZED AROUND?



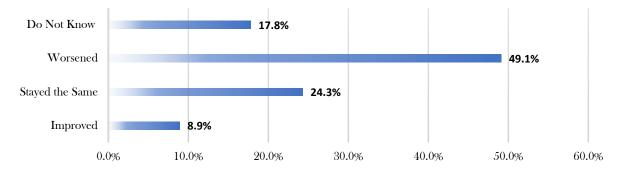
food insecurity.

Q10) WHAT IDEAS OR SUGGESTIONS DO YOU HAVE TO IMPROVE THE OVERALL HEALTH OF YOUR COMMUNITY?

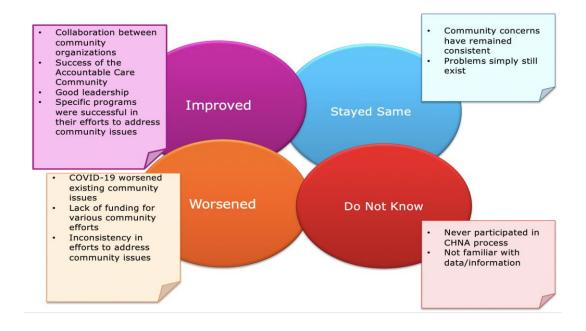
Four overarching themes were identified:



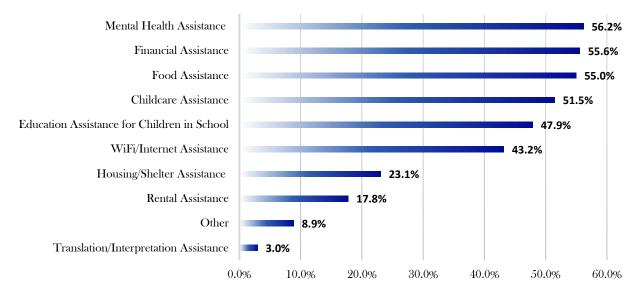
Q11) BASED ON THE PRIORITIES IDENTIFIED IN PREVIOUS COMMUNITY ASSESSMENTS, DO YOU FEEL AS THOUGH THINGS HAVE IMPROVED, STAYED THE SAME, OR WORSENED?



Q12) BASED ON YOUR ANSWER TO THE PREVIOUS QUESTION, PLEASE ELABORATE ON WHY YOU SELECTED THE ANSWER YOU CHOSE.



Q13) AS A RESULT OF COVID-19, WHICH OF THE FOLLOWING SERVICES OR TYPES OF ASSISTANCE HAVE BEEN NEEDED MOST BY THE THOSE WITHIN YOUR COMMUNITY? (PLEASE SELECT YOUR TOP 3)



11.6 Focus Group Facilitation Guide

<u>Top 10 Community Issues Identified via Community Stakeholder Survey (in no</u> particular order):

*Both health-related and social/environmental issues are listed.

Transportation Adverse Childhood Experiences (ACEs) Food Insecurity/Lack of Proper Nutrition Housing Education Discrimination Access to Care Substance Abuse Mental Health Chronic Disease

Prioritization of Community Issues:

*Attendees will be asked to vote on which 3 community issues they believe should have priority. Selection of the top 3 community issues will be based on majority of votes.

Question: Out of 10 community issues listed above, which 3 do you believe should be priority focus areas for improvement efforts moving forward?

Focus Group Discussion Questions:

*These discussions will be tailored to the 3 focus areas selected by the group.

Questions for Focus Area #1, #2, and #3:

*Each of the 7 questions below will be asked independently for each of the 3 focus areas identified. One focus area will be discussed at a time, meaning Questions 1-7 will be asked for Focus Area #1 before moving on to Focus Area #2, and so on.

1) What do you believe the potential root causes are for this focus area?

2) What resources currently exist in your community to address this focus area? (programs, services, etc.)

3) What are some possible solutions to address this focus area?

4) What resources are needed that don't currently exist in your community to address this focus area?

5) Who should lead the effort to address this focus area?

6) Who else should be involved in the effort to address this focus area? If not already mentioned,

7) What ideas do you have for the health system to address this focus area?

Question for ALL 3 Focus Areas:

*Question is for any or all of the 3 focus areas identified.

8) How will COVID-19 affect the community's ability to address any of the focus areas identified?

11.7 Data Sources and References

- Centers for Disease Control and Prevention
- America's Health Rankings
- County Health Rankings
- Sg2 Analytics
- Kids Count
- Tennessee Department of Health
- Tennessee Commission on Children & Youth
- National Association of County and City Health Officials